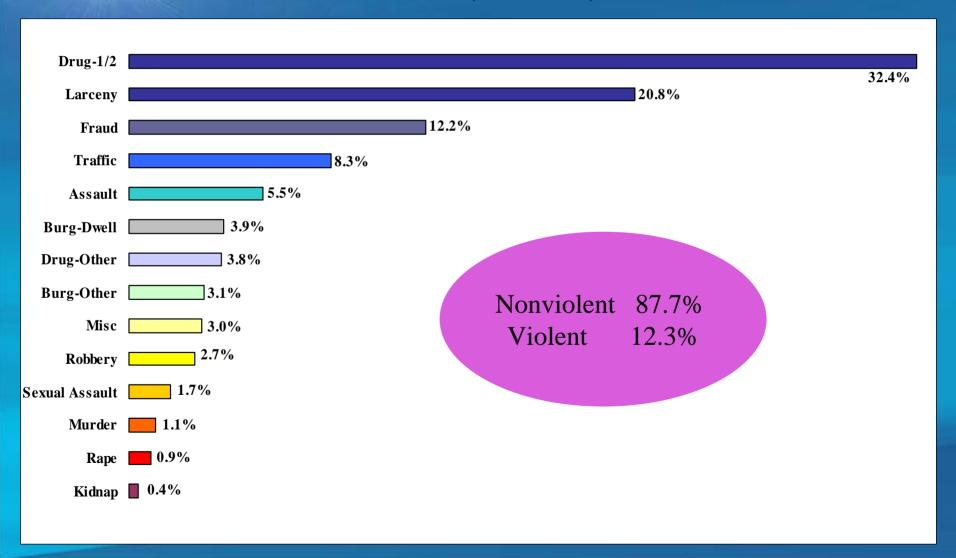
### JUDICIAL CONCURRENCE

Preliminary FY2006

### FY2006 Guideline Worksheets

Coded & Keyed as of 3/10/06 (N=5,304)

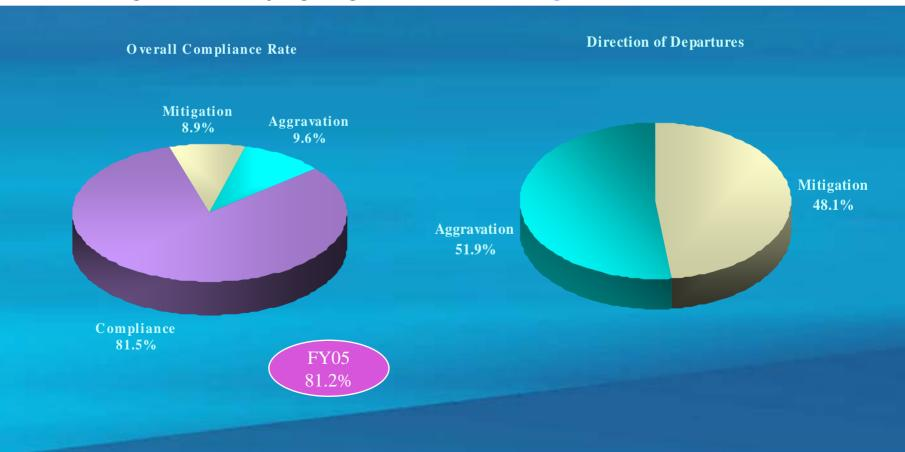


## GENERAL COMPLIANCE

# Judicial Agreement with Guideline Recommendations Preliminary FY2006

#### General Compliance:

The degree to which judges agree with the overall guidelines recommendation.



# Recommended vs. Actual Disposition Preliminary FY2006

#### **Dispositional Compliance:**

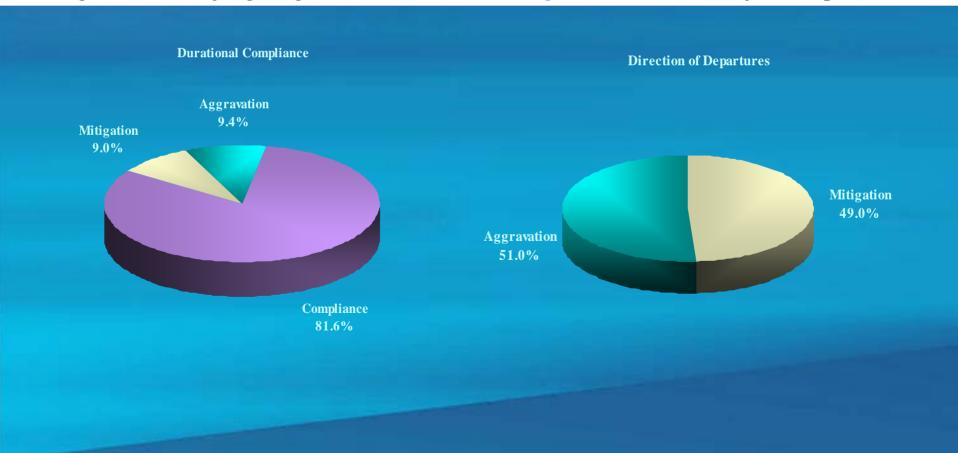
The degree to which judges agree with the type of sanction recommended by the guidelines.

	Actual Disposition				
Recommended Disposition	Probation / No Incarceration	Incarceration less than 6 months	Incarceration over 6 months		
Probation/No Incarceration	74.4%	21.9%	3.6%		
Incarceration less than 6 months	9.3%	79.3%	11.4%		
Incarceration over 6 months	4.7%	7.9%	87.4%		

# Judicial Agreement with Sentence Length Preliminary FY2006

#### Durational compliance:

The degree to which judges agree with the sentence length recommended in jail and prison cases.



## DEPARTURE REASONS

### Most Frequently Cited Departure Reasons

### Mitigating (8.9%)

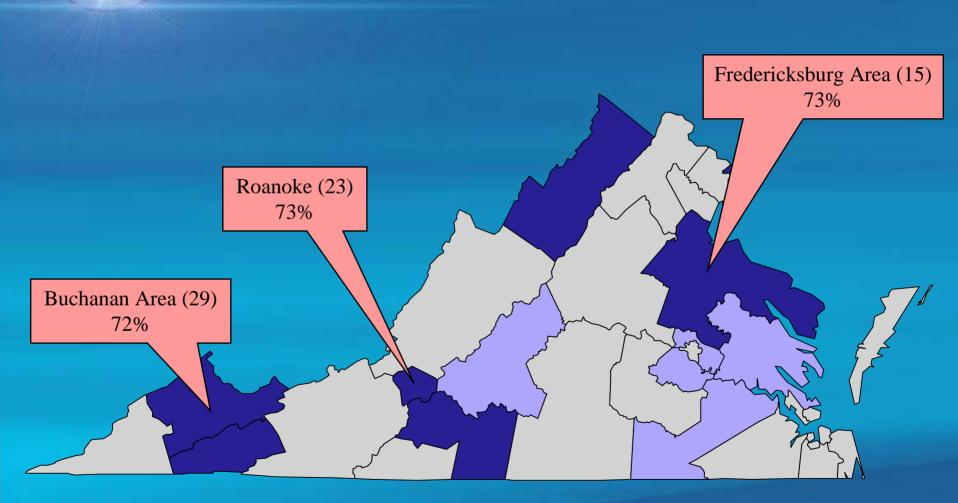
- Plea Agreement
- Cooperative with Authorities
- Good Potential for Rehabilitation
- Sentenced to Alternative Sanction
- Recommendation of CA/PO

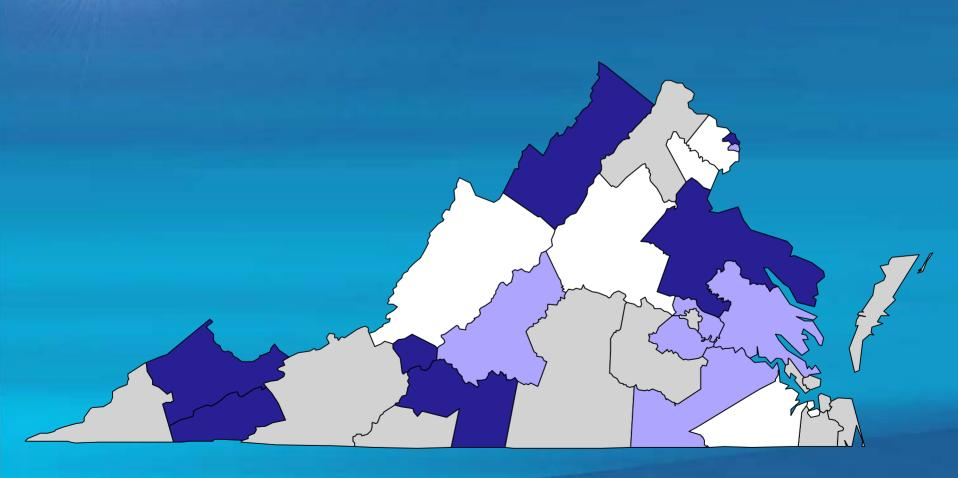
### Aggravating (9.6%)

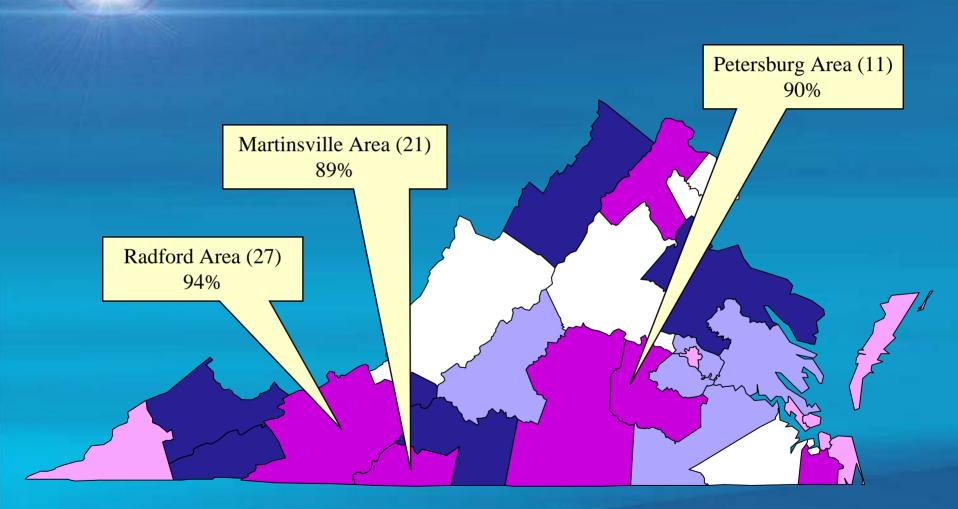
- Plea Agreement
- Flagrancy of the Offense
- Previous Conviction for Same Offense
- Guidelines
  Recommendation Too Low
- Poor Potential for Rehabilitation

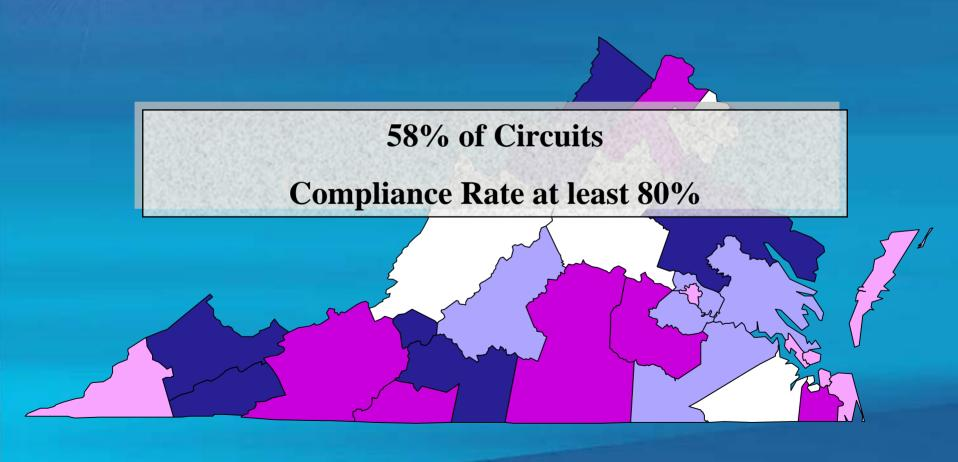
# COMPLIANCE BY JUDICIAL CIRCUIT

Circuit Name	Circuit Number	Compliance	Mitigation	Aggravation	Number of Cases
Alexandria	18	76.4%	9.0%	14.6%	89
Arlington Area	17	74.0%	5.0%	21.0%	119
Bristol Area	28	75.8%	13.2%	11.0%	91
Buchanan Area	29	72.2%	10.2%	17.6%	108
Charlottesville Area	16	82.5%	7.2%	10.3%	97
Chesapeake	1	87.2%	5.4%	7.4%	202
Chesterfield Area	12	79.1%	7.2%	13.7%	249
Danville Area	22	74.5%	7.8%	17.7%	141
Fairfax	19	82.8%	6.9%	10.3%	262
Fredericksburg Area	15	73.0%	9.7%	17.3%	329
Hampton	8	86.5%	7.6%	5.9%	119
Harrisonburg Area	26	73.4%	14.5%	12.1%	207
Henrico	14	79.2%	9.2%	11.6%	251
Lee Area	30	85.3%	8.0%	6.7%	75
Loudoun Area	20	87.8%	7.5%	4.7%	106
Lynchburg Area	24	77.2%	15.5%	7.3%	220
Martinsville Area	21	88.7%	8.5%	2.8%	71
Newport News	7	85.0%	6.4%	8.6%	187
Norfolk	4	86.3%	8.8%	4.9%	365
Petersburg Area	11	89.9%	5.8%	4.3%	69
Portsmouth	3	80.6%	12.4%	7.0%	186
Prince William Area	31	79.8%	5.8%	14.4%	104
Radford Area	27	94.1%	3.6%	2.3%	221
Richmond City	13	84.4%	8.0%	7.6%	275
Roanoke Area	23	73.1%	14.6%	12.3%	130
South Boston Area	10	86.6%	10.4%	3.0%	134
Staunton Area	25	84.3%	9.4%	6.3%	256
Suffolk Area	5	81.1%	10.4%	8.5%	106
Sussex Area	6	77.3%	10.7%	12.0%	75
Virginia Beach	2	85.8%	7.6%	6.6%	316
Williamsburg Area	9	78.8%	9.2%	12.0%	142









## JUDICIAL CONCURRENCE BY TYPE OF OFFENSE

## Judicial Concurrence by Type of Offense Preliminary FY2006



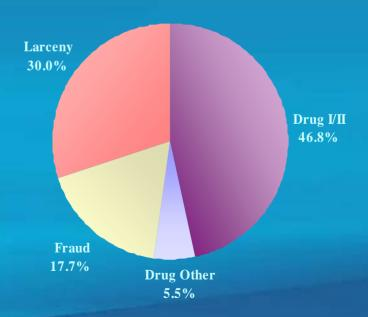
# NONVIOLENT RISK ASSESSMENT

# Nonviolent Risk Assessment

	bility Cor	ditions						
A. Wa	•	ler recommended for F	Probation/No Inca	arceration on S	ection B?		Yes	
		offenses at sentencing quantity of 28.35 gram						
		ecord offenses violent						$\Box$
		offenses at sentencing					_	
		red <b>YES</b> to <b>ANY</b> , g k Not Applicable.						
Offens	e Type 🤌	elect the type of prima	arv offense					
			-				2	1
	•						_	Ť
Larc	eny						11	
							_	
Additio	nal Offer	ıse(s) ———				If \	′ES, add 5 —▶	0
Offend	<b>er</b> Score f	actors A to D and ente	r the total score -					$\neg$
A.	Offender is	a male				8		
В.	Offender's	age at time of offense					+	
			ears					
		41 - 46 years				1	+	
		-	rs					1
C.	Offender n	ot regularly employed				9	+ Enter	<del></del>
D.	Offender a	least 26 years of age 8	never married			6	= A to D Total	
Prior Fe	elony Co nvictions/adj	ement Within Pa  nvictions and A  udications that characteristics only	djudications terizes the offender	Select the com r's prior record.	bination of adult a	and juvenile		<u>∘                                    </u>
Juv	enile felony o	onvictions or adjudication	ons only				6	n T
Boti	n adult and ju	venile felony conviction	s/adjudications				9 L	
Prior A	dult Inca	rcerations —						$\neg$
1 1101 7	lumber:	1 - 2						<b>+</b>
		3 - 4						0
		5 or more					9	
							_	_
		Total Score	_					
		Total Score	_ 🗆 3		k Recommended			

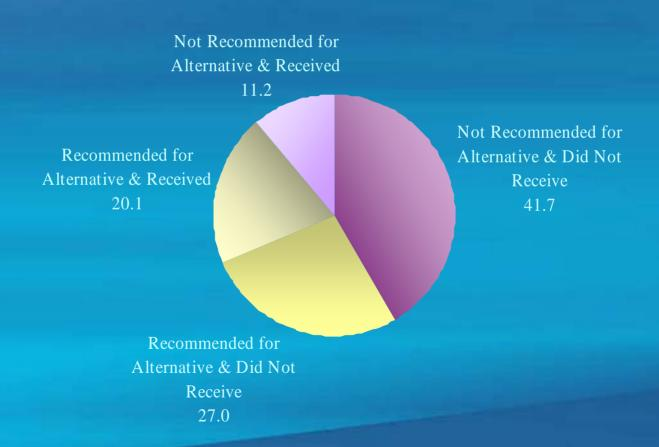
### Nonviolent Risk Assessment Preliminary FY2006

- Drug, Fraud, & Larceny
- Purpose: To recommend alternative sanctions for offenders who are statistically less likely to recidivate
  - Shorter jail sentence
  - Probation
  - Treatment Programs



## Nonviolent Risk Assessment Preliminary FY2006

Eligible Risk Assessment Cases
Alternative Sanctions Recommended & Received



# SEX OFFENDER RISK ASSESSMENT

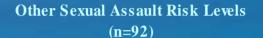
### Sex Offender Risk Assessment

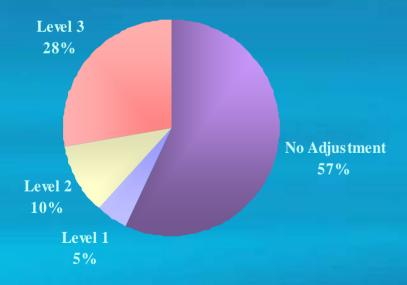
1	ther Sexu	ıal Assault <b>-</b> ∻-	Section A (Part I) Offender Name:	
		ele for Risk Assessment:	ense is adultery, bestiality, bigamy, non-forcible sodomy, or prostitution.	
	(Go to Section A (Pa		rise is addition, bestiality, bigainy, non-torcible sodomy, or prostitution.	
	•	t Time of Offense ———		$\overline{}$
	35 t	to 46 years		
	Less than 9th Gra	ade Education ————	If YES, add 4 →	0
	Not Regularly Em	nployed	If YES, add 5 →	0
	Offender's Relation	onship with Victim ——		=
	Victim Under Age 10	Known to victim (not relative or ste Stranger	0 ep-parent) 4 4 9	
	Victim Age 10 or more	Known to victim (not relative or ste Stranger	2 ap-parent)	0
	Aggravated Sexu	al Battery (Primary Offense	§18.2-67.3) —	
			n of victim 0	0
	Per	netration or attempted penetration of	f victim 4	
	Location of Offer			$\overline{}$
	Sh: Ou Mo Vic Off	ared victim/offender residencetdoorstoorstor Vehicletim's residence (not offender's)ender's residence or other residence	0 3 3 4 4 5 9	0
			or Crimes Against Person ——————	
	Number: 0 Felonies	•	1	
	1 Felony	0 - 2 Misdemeanors		
	2+ Felonies	0 - 3 Misdemeanors		
	Prior Incarceration	ons/Commitments —	If YES, add 3 →	0
	Prior Treatment			
	Pri		0	
	No	prior treatment	4	L
	R	isk Score ———		•
		Risk Level (Risk Score)	□ 44 or more       Level 1         □ 34 - 43       Level 2         □ 28 - 33       Level 3         □ up to 27       No Adjustment	
			Go to Section A (Part II)	

## Sex Offender Risk Assessment Preliminary FY2006

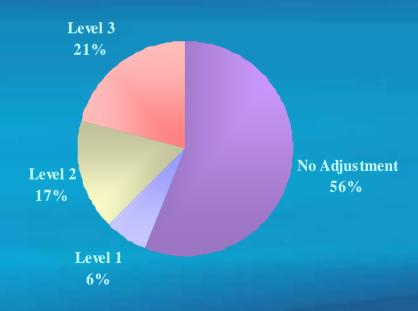
- Rape & Other Sexual Assault
- Purpose:
  - To extend the upper end of the guidelines recommendation for sex offenders who are statistically more likely to recidivate

## Sex Offender Risk Assessment Preliminary FY2006



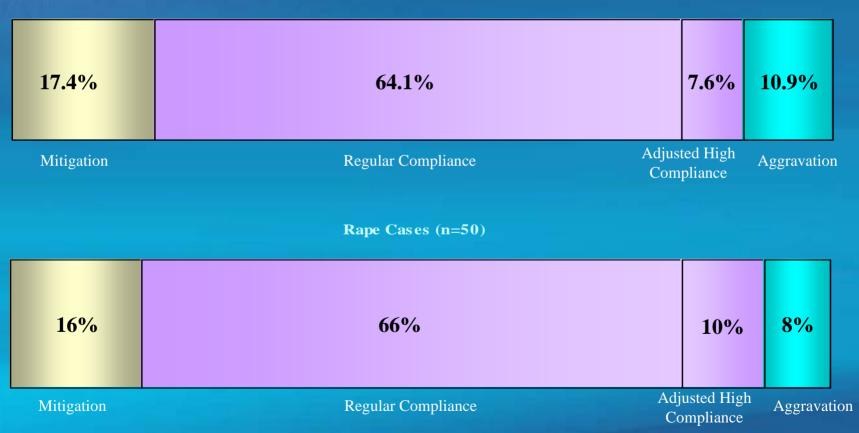


Rape Risk Levels (n=50)



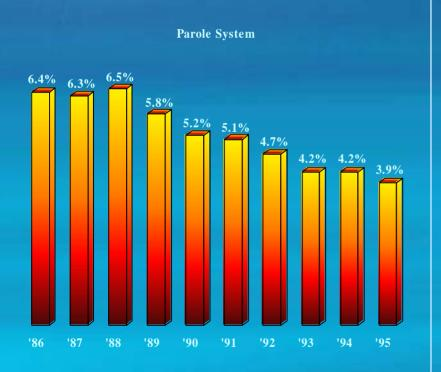
# Sentencing in Sex Offender Cases Preliminary FY2006



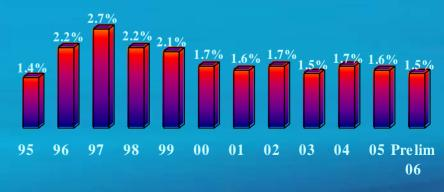


# JURY SENTENCING

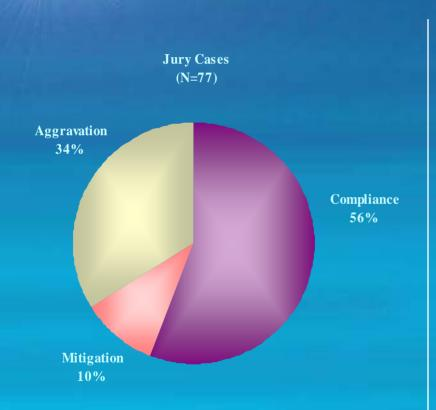
# Jury Sentencing Parole vs. Truth-in-Sentencing

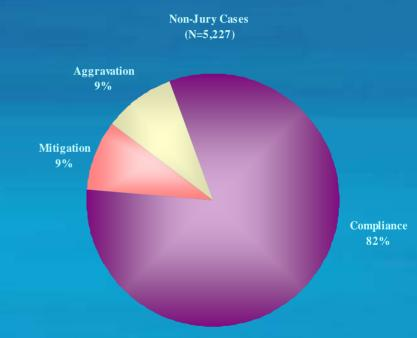


Truth-in-Sentencing



## Jury vs. Non-Jury Sentencing





# SENTENCING REVOCATION REPORTS & PROBATION VIOLATION GUIDELINES

July 1, 2005 – December 31, 2005

Circuit Name	Judicial Circuit	Frequency	
Alexandria	18	107	Number of Contanting Days action Deposits
Arlington Area	17	26	Number of Sentencing Revocation Reports
Bristol Area	28	81	(SRRs) Received by Circuit
Buchanan Area	29	112	
Charlottesville Area	16	107	
Chesapeake	1	312	
Chesterfield Area	12	129	
Danville Area	22	222	
Fairfax	19	227	Technical & New Law Violations
Fredericksburg Area	15	118	
Hampton	8	152	(Condition 1)
Harrisonburg Area	26	202	
Henrico	14	154	
Lee Area	30	23	• Probation Sugnanded Sentance
Loudoun Area	20	98	<ul> <li>Probation, Suspended Sentence,</li> </ul>
Lynchburg Area	24	136	Good Behavior, etc., Violations
Martinsville Area	21	123	
Newport News	7	200	
Norfolk	4	68	Comment & Old Forms
Petersburg Area	11	28	• Current & Old Forms
Portsmouth	3	193	
Prince William Area	31	177	
Radford Area	27	132	
Richmond City	13	245	
Roanoke Area	23	123	
South Boston Area	10	102	
Staunton Area	25	113	
Suffolk Area	5	114	
Sussex Area	6	46	
Virginia Beach	2	169	
Williamsburg Area	9	117	
Total		4156	

### **Probation Violation Guidelines**

### Issues

- Number of SRRs & guidelines received by Circuit
- Number of revocations received that are missing guidelines (9%)
- Number of guidelines received on old forms
  - 19%
  - Significant changes in FY2006
  - Letter to specific jurisdictions reminding them to use new forms

### **Probation Violation Guidelines**

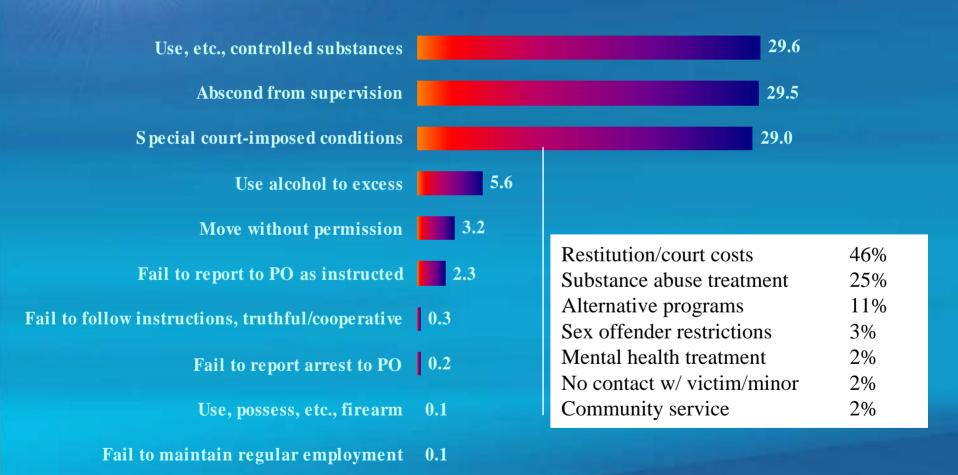
Sentenced July 1, 2005 – December 31, 2005 (n=1,791)

Percentage of Violation Guidelines Received by Type of Original Offense



# Conditions Cited in Technical Violation Cases

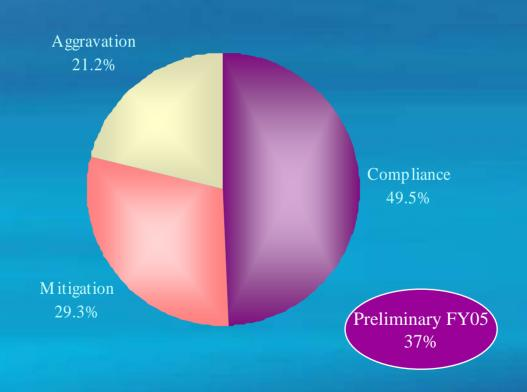
(n=1,791)



# PROBATION VIOLATION GUIDELINES JUDICIAL CONCURRENCE

July 1, 2005 – December 31, 2005

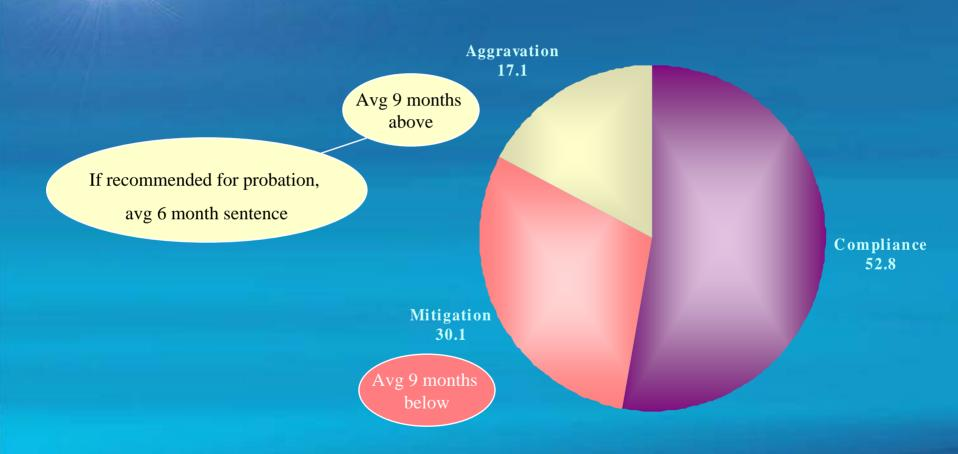
### PVG Judicial Concurrence Preliminary FY2006



# Dispositional Compliance

	Actual Disposition Received					
Recommended Disposition	Probation	Jail <= 12m	Prison >= 1y			
Probation	44.8	42.1	13.1			
Jail <= 12m	17.1	72.4	10.5			
Prison >=1y	12.0	36.1	51.9			

### **Durational Compliance**

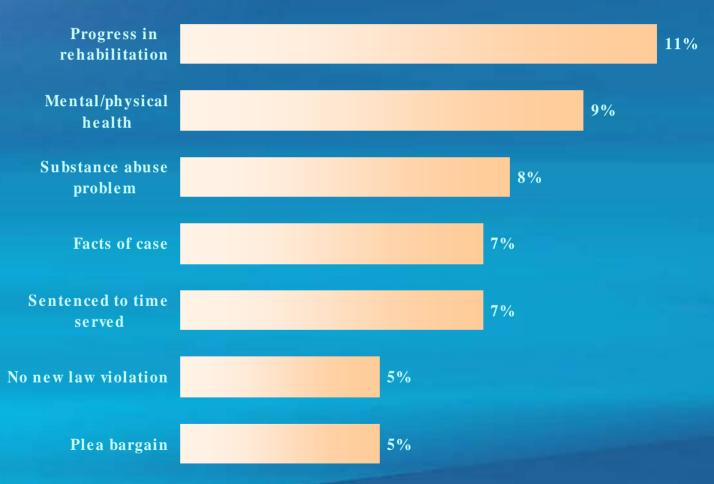


### DEPARTURE REASONS

### Reasons for Mitigating

(Of 525 cases, 300 have written departure reasons)

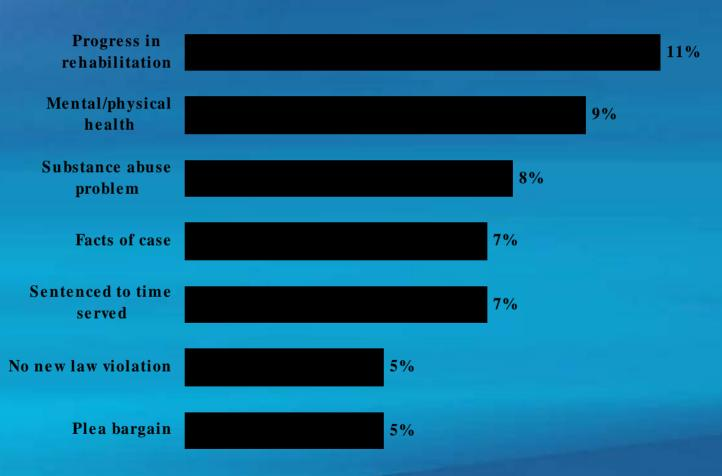




### Reasons for Mitigating

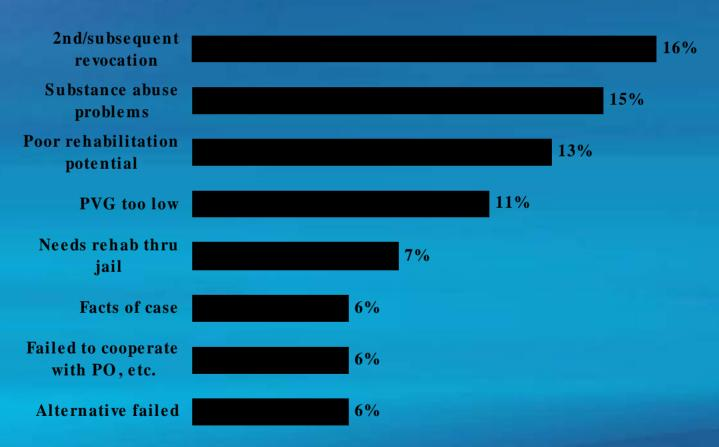
(Of 525 cases, 300 have written departure reasons)





(Of 380 cases, 220 have written departure reasons)





(Of 380 cases, 220 have written departure reasons)



2nd/subsequent revocation

16%

#### **2<sup>nd</sup>/subsequent revocation**

5%

- Original offense
  - •50% drug
  - •44% property
- Conditions cited
  - •50% drug/alcohol violations
- Average departure sentences
  - •Jail/prison cases = 9 months above recommended high
  - •Aggravating probation cases = 2.5 months average sentence

Alternative failed

6%

(Of 380 cases, 220 have written departure reasons)



#### 2nd/subsequent 16% 2<sup>nd</sup>/subsequent revocation 5% Original offense •50% drug •44% property Conditions cited •50% drug/alcohol violations • Average departure sentences •Jail/prison cases = 9 months above recommended high •Aggravating probation cases = 2.5 months average sentence Alternative failed 6%

(Of 380 cases, 220 have written departure reasons)



2nd/subsequent revocation

16%

#### **Guidelines Too Low**

5%

- Original offense
  - •52% property
  - •22% drug
  - •22% person (incl. sex offenses)
- Conditions cited
  - •43% drug/alcohol violations
- Average departure sentences
  - •Jail/prison cases = 11.5 months above recommended high
  - •Aggravating probation cases = 6 months average sentence

Alternative failed

6%

(Of 380 cases, 220 have written departure reasons)



2nd/subsequent		
revocation		

16%

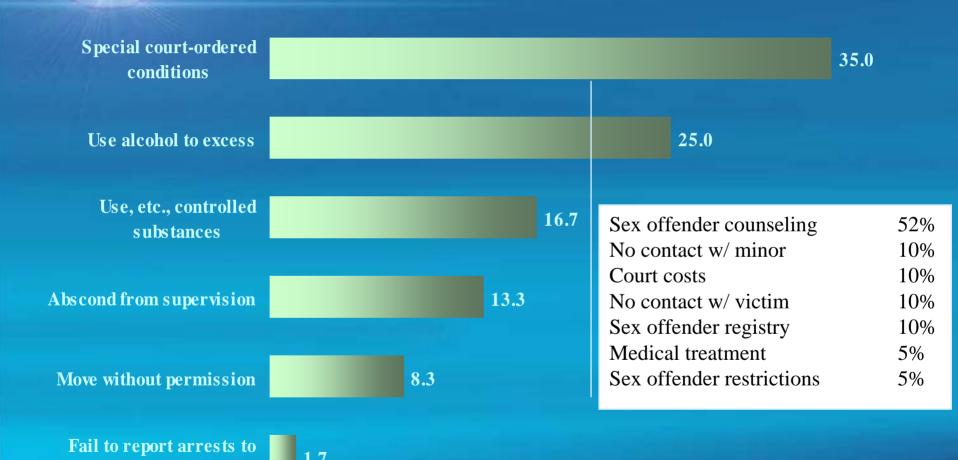
5%

#### **Guidelines Too Low**

- Original offense
  - •52% property
  - •22% drug
  - •22% person (incl. sex offenses)
- Conditions cited
  - •43% drug/alcohol violations
- Average departure sentences
  - •Jail/prison cases = 11.5 months above recommended high
  - •Aggravating probation cases = 6 months average sentence

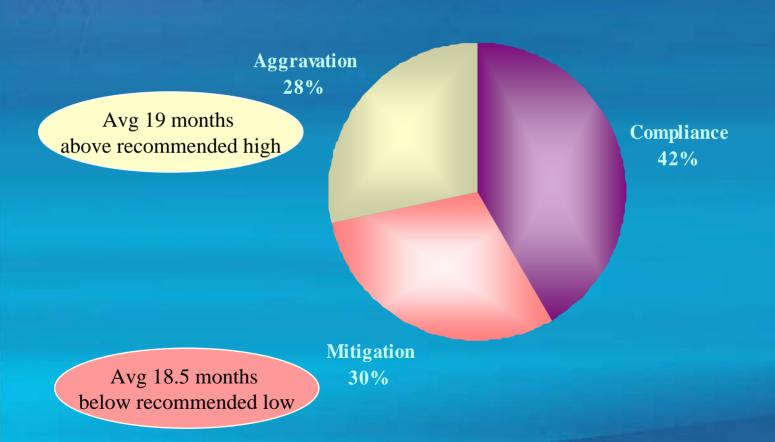
# TECHNICAL VIOLATIONS INVOLVING SEX OFFENDERS

# Conditions Cited in Technical Probation Violation Cases involving Sex Offenders (n=60)

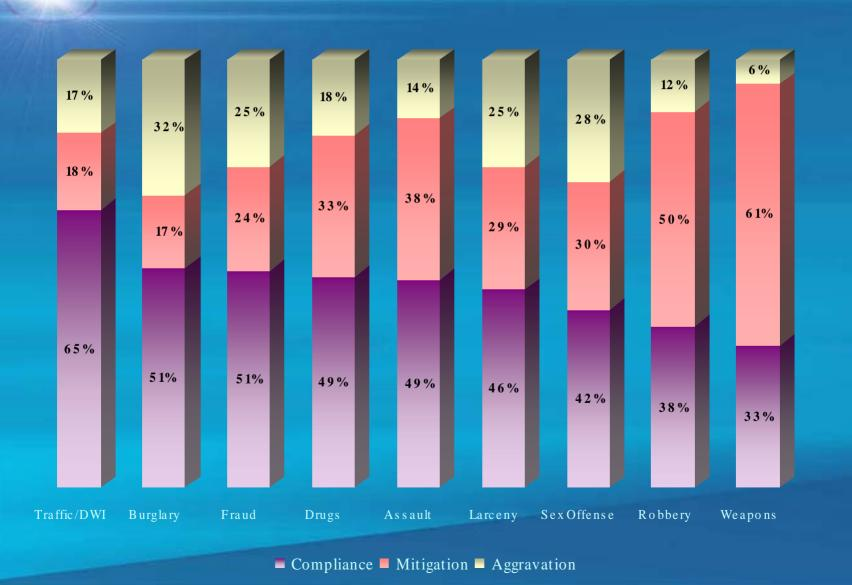


PO

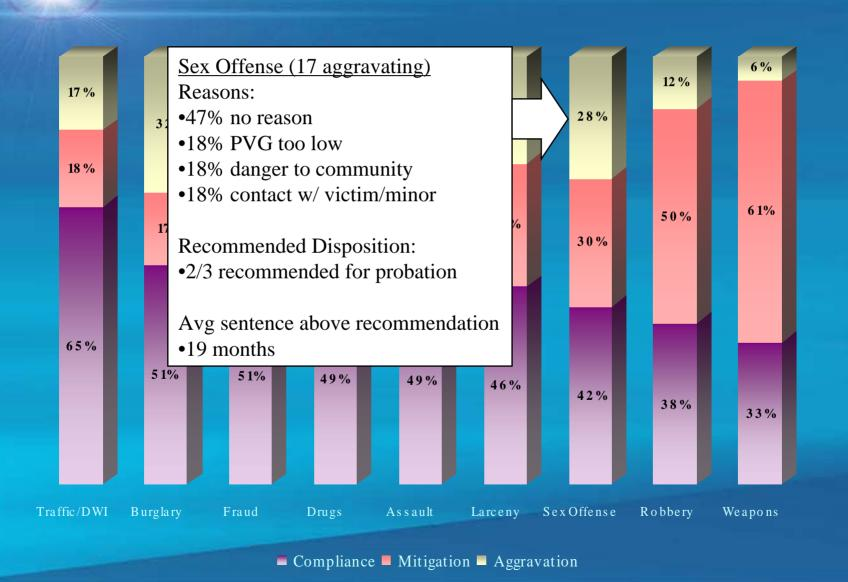
## Compliance When Original Offense is a Sex Offense



### PVG Compliance by Offense



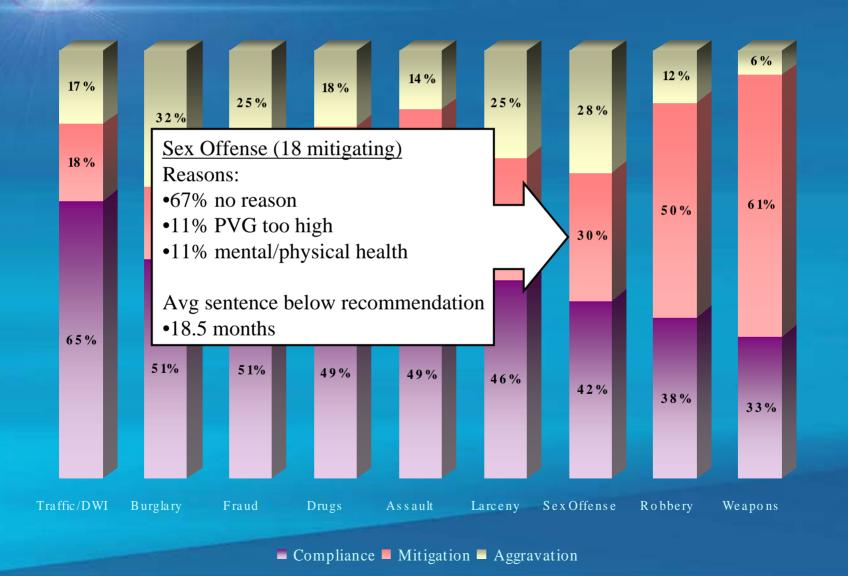
### PVG Compliance by Offense



Oligiliai Fei	ony Offense Type select the type of most serious original felony offense	3	
	A. Drug		Score
	B. Person		
	D. Other		1 4
- dens Co			<u> </u>
revious Ca	apias/Revocation Requests-		
Numbe	r. 1		
	2 or more	9	0
New Felony	Arrests———		
Numbe	г. 1-3	2	
Number	r: 1 - 3		
ommunity service	ted to following Programs/Unsuccessful Discharge from: — e, Day Reporting, Detention and/or Diversion Center, Boot Camp, Employment and/or Re	If YES, add 13 — esidential programs	<b>*</b>
•	ted to following Programs/Unsuccessful Discharge from: —  a, Day Reporting, Detention and/or Diversion Center, Boot Camp, Employment and/or Re  Violated:	If YES, add 13 —	<b>→</b> 1 5
ommunity service	ted to following Programs/Unsuccessful Discharge from: — e, Day Reporting, Detention and/or Diversion Center, Boot Camp, Employment and/or Re	If YES, add 13 — esidential programs	<b>→</b> 1 5
ommunity service	ted to following Programs/Unsuccessful Discharge from: — e, Day Reporting, Detention and/or Diversion Center, Boot Camp, Employment and/or Re  Violated:  Fail to report any arrests within 3 days to probation officer Fail to maintain employment/report changes in employment Fail to report as instructed	If YES, add 13 — esidential programs	<b>→</b> 1 5
ommunity service	ted to following Programs/Unsuccessful Discharge from: — a, Day Reporting, Detention and/or Diversion Center, Boot Camp, Employment and/or Re  Violated:  Fail to report any arrests within 3 days to probation officer Fail to maintain employment/report changes in employment Fail to report as instructed Fail to allow probation officer to visit home or place of employment	If YES, add 13 — esidential programs	<b>→</b> 1 5
ommunity service	ted to following Programs/Unsuccessful Discharge from: — e, Day Reporting, Detention and/or Diversion Center, Boot Camp, Employment and/or Re  Violated:  Fail to report any arrests within 3 days to probation officer Fail to maintain employment/report changes in employment Fail to report as instructed Fail to allow probation officer to visit home or place of employment Fail to follow instructions and be truthful and cooperative	If YES, add 13 — esidential programs	<b>→</b> 1 5
ommunity service	ted to following Programs/Unsuccessful Discharge from: — e, Day Reporting, Detention and/or Diversion Center, Boot Camp, Employment and/or Re  Violated:  Fail to report any arrests within 3 days to probation officer Fail to maintain employment/report changes in employment Fail to report as instructed Fail to allow probation officer to visit home or place of employment Fail to follow instructions and be truthful and cooperative Use alcoholic beverages to excess Use, possess, distribute controlled substances or paraphernalia	If YES, add 13 — esidential programs	<b>→</b> 1 5
ommunity service	ted to following Programs/Unsuccessful Discharge from: — e, Day Reporting, Detention and/or Diversion Center, Boot Camp, Employment and/or Re  Violated:  Fail to report any arrests within 3 days to probation officer Fail to maintain employment/report changes in employment Fail to report as instructed Fail to allow probation officer to visit home or place of employment Fail to follow instructions and be truthful and cooperative Use alcoholic beverages to excess Use, possess, distribute controlled substances or paraphernalia Use, own, possess, transport or carry firearm	If YES, add 13 — esidential programs	<b>→</b> 1 5
ommunity service	ted to following Programs/Unsuccessful Discharge from: — a, Day Reporting, Detention and/or Diversion Center, Boot Camp, Employment and/or Re  Violated:  Fail to report any arrests within 3 days to probation officer Fail to maintain employment/report changes in employment Fail to report as instructed Fail to allow probation officer to visit home or place of employment Fail to follow instructions and be truthful and cooperative Use alcoholic beverages to excess Use, possess, distribute controlled substances or paraphernalia Use, own, possess, transport or carry firearm Abscond from supervision	If YES, add 13 — esidential programs	<b>→</b> 1 5
ommunity service	ted to following Programs/Unsuccessful Discharge from: — e, Day Reporting, Detention and/or Diversion Center, Boot Camp, Employment and/or Re  Violated:  Fail to report any arrests within 3 days to probation officer Fail to maintain employment/report changes in employment Fail to report as instructed Fail to allow probation officer to visit home or place of employment Fail to follow instructions and be truthful and cooperative Use alcoholic beverages to excess Use, possess, distribute controlled substances or paraphernalia Use, own, possess, transport or carry firearm	If YES, add 13 — esidential programs	<b>1</b> 5
community service	ted to following Programs/Unsuccessful Discharge from: — a, Day Reporting, Detention and/or Diversion Center, Boot Camp, Employment and/or Re  Violated:  Fail to report any arrests within 3 days to probation officer Fail to maintain employment/report changes in employment Fail to report as instructed Fail to allow probation officer to visit home or place of employment Fail to follow instructions and be truthful and cooperative Use alcoholic beverages to excess Use, possess, distribute controlled substances or paraphernalia Use, own, possess, transport or carry firearm Abscond from supervision	If YES, add 13 — esidential programs  If YES, add 15 —	<b>→</b> 1 5
community service	ted to following Programs/Unsuccessful Discharge from: —  a, Day Reporting, Detention and/or Diversion Center, Boot Camp, Employment and/or Re  Violated:  Fail to report any arrests within 3 days to probation officer Fail to maintain employment/report changes in employment Fail to report as instructed Fail to allow probation officer to visit home or place of employment Fail to follow instructions and be truthful and cooperative Use alcoholic beverages to excess Use, possess, distribute controlled substances or paraphernalia Use, own, possess, transport or carry firearm Abscond from supervision  Fail to follow special conditions	If YES, add 13 — esidential programs  If YES, add 15 —	<b>→</b> 1 5
Condition(s)	ted to following Programs/Unsuccessful Discharge from: —  a, Day Reporting, Detention and/or Diversion Center, Boot Camp, Employment and/or Re  Violated:  Fail to report any arrests within 3 days to probation officer Fail to maintain employment/report changes in employment Fail to report as instructed Fail to allow probation officer to visit home or place of employment Fail to follow instructions and be truthful and cooperative Use alcoholic beverages to excess Use, possess, distribute controlled substances or paraphernalia Use, own, possess, transport or carry firearm Abscond from supervision  Fail to follow special conditions	If YES, add 13 — esidential programs  If YES, add 15 —	<ul><li>1 5</li><li></li></ul>
Condition(s)	violated:  Fail to report any arrests within 3 days to probation officer Fail to maintain employment/report changes in employment Fail to allow probation officer to visit home or place of employment Fail to follow instructions and be truthful and cooperative Use alcoholic beverages to excess Use, possess, distribute controlled substances or paraphernalia Use, own, possess, transport or carry firearm Abscond from supervision Fail to follow special conditions  essed, Distributed Controlled Substances or Paraphernalia-	If YES, add 13 — esidential programs  If YES, add 15 —	<ul><li>1 5</li><li></li></ul>
Used, Posse	ted to following Programs/Unsuccessful Discharge from: — e, Day Reporting, Detention and/or Diversion Center, Boot Camp, Employment and/or Re  Violated:  Fail to report any arrests within 3 days to probation officer Fail to maintain employment/report changes in employment Fail to report as instructed Fail to allow probation officer to visit home or place of employment Fail to follow instructions and be truthful and cooperative Use alcoholic beverages to excess Use, possess, distribute controlled substances or paraphernalia Use, own, possess, transport or carry firearm Abscond from supervision  Fail to follow special conditions  essed, Distributed Controlled Substances or Paraphernalia- from supervision	If YES, add 13 — esidential programs  If YES, add 15 —	<ul><li>1 5</li><li></li></ul>
Used, Posse Absconded	ted to following Programs/Unsuccessful Discharge from: — e, Day Reporting, Detention and/or Diversion Center, Boot Camp, Employment and/or Re  Violated:  Fail to report any arrests within 3 days to probation officer Fail to maintain employment/report changes in employment Fail to report as instructed Fail to allow probation officer to visit home or place of employment Fail to follow instructions and be truthful and cooperative Use alcoholic beverages to excess Use, possess, distribute controlled substances or paraphernalia Use, own, possess, transport or carry firearm Abscond from supervision  Fail to follow special conditions  essed, Distributed Controlled Substances or Paraphernalia- from supervision	If YES, add 13 — esidential programs  If YES, add 15 —  If YES, add 15—  If YES, add 16—	<ul><li>1 5</li><li></li></ul>

If total is 31 or more, go to **Section C Worksheet**.

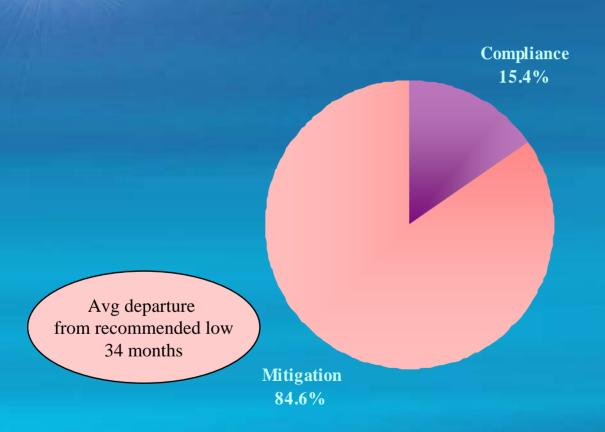
### PVG Compliance by Offense



Original Fel	ony Offense Type select the type of most serious original felony offens	se
	A. DWI or Habitual Offender	
	B. Property	300
	C. Drug D. Person	
	E. Weapon	16
	F. Other	1
Previous A	dult Probation Revocation Events————————————————————————————————————	
Events	s: 1-2	4
	3 or more	16
New Arrests	s for Crimes Against Person—	
Number	. 0	0
	1	
	3 - 4	30
	5 or more	38
New Arrests	s for Nonperson Crimes————————————————————————————————————	
Number	·· 0 - 1	
	2	
	5 or more	
Months unt	10 months or less	22
Jnsuccessi	rul Discharge from Detention Center Program ————————————————————————————————————	/ES, add 30 — ▶
Never Repo	orted to Drug Treatment/Drug Education Program————	
Number	1 - 2	
	3 or more	16
ositive Dru	g Test or Signed Admission (not marijuana or alcohol) — If Y	ES, add 10 —
/iolated Se	x Offender Restrictions————————————————————————————————————	ES, add 40 — 4
ime Absco	nded —————	
	2 months or less	
	3 months to 24 months	

Recommendation Table for guidelines sentence range.

## Section C Compliance if Violation of Sex Offender Restrictions is Scored



# DEPARTURE PATTERNS FOR CONDITIONS CITED

Original Folo	ny Offense Type select the type of most serious original felony offense-	Scor
	A. Drug	•
	B. Person       14         C. Traffic/Weapon       24	
	D. Other	
Previous Cap	pias/Revocation Requests	
Number:	1	
	2 or more	0
New Felony A	Arrests	
Number	1-3	_ 🔻
Number.	4 or more	
Community service, I		→ 1 5
•	Day Reporting, Detention and/or Diversion Center, Boot Camp, Employment and/or Residential programs	→ 1 5
Community service, I	Day Reporting, Detention and/or Diversion Center, Boot Camp, Employment and/or Residential programs  //iolated:  Fail to report any arrests within 3 days to probation officer Fail to maintain employment/report changes in employment Fail to report as instructed Fail to allow probation officer to visit home or place of Fail to follow instructions and be truthful and coopera Use alcoholic beverages to excess Use, possess, distribute controlled substances or par Use, own, possess, transport or carry firearm Abscond from supervision  If YES, add 15 -  All except Move w/o Permission	→ 1 5
Community service, l	Day Reporting, Detention and/or Diversion Center, Boot Camp, Employment and/or Residential programs  Violated:  Fail to report any arrests within 3 days to probation officer Fail to maintain employment/report changes in employment Fail to report as instructed Fail to allow probation officer to visit home or place of Fail to follow instructions and be truthful and coopera Use alcoholic beverages to excess Use, possess, distribute controlled substances or par Use, own, possess, transport or carry firearm Abscond from supervision Fail to follow special conditions	→ 1 5  -> □
Community service, l	Day Reporting, Detention and/or Diversion Center, Boot Camp, Employment and/or Residential programs  Violated:  Fail to report any arrests within 3 days to probation officer Fail to maintain employment/report changes in employment Fail to report as instructed Fail to allow probation officer to visit home or place of Fail to follow instructions and be truthful and coopera Use alcoholic beverages to excess Use, possess, distribute controlled substances or par Use, own, possess, transport or carry firearm Abscond from supervision Fail to follow special conditions  seed, Distributed Controlled Substances or Paraphernalia - If YES, add 15—  rom supervision  If YES, add 16—	→ 1 5  -> □

If total is 31 or more, go to Section C Worksheet.

## Departure Patterns for Conditions Cited



**■** Mitigation **■** Aggravation

# Special Condition Detention/Diversion Center

Original Fe	elony Offense Type select the type of most serious original felony offense		
	A. Drug		Score
	B. Person		
	D. Other		
Previous C	Capias/Revocation Requests—		
Numb	per: 1	7	<b>*</b>
1 *******	2 or more		0
New Felony	v Arrests		
	,		₩
Numbe	per: 1-3		<b>+</b>
Numbe			
Numbe	per: 1-3		
	per: 1-3	16	<b>▶</b> 1 3
	orted to following Programs/Unsuccessful Discharge from: - I	16	► 1 3
Never Repo	orted to following Programs/Unsuccessful Discharge from: – I	16	► 1 3
Never Report Community service	orted to following Programs/Unsuccessful Discharge from: — I ce, Day Report  Detention/Diversion	If YES, add 13—	1 3 1 5
Never Repo	orted to following Programs/Unsuccessful Discharge from: — I ce, Day Report  Detention/Diversion	16	1 3 1 5
Never Report Community service	prizer: 1 - 3	If YES, add 13—	1 3 1 5
Never Report Community service	ported to following Programs/Unsuccessful Discharge from: — I  ce, Day Report  Detention/Diversion  S) Violated:  Fail to report any arrests within 3 days to probation officer Fail to maintain employment/report changes in employment Fail to report as instructed	If YES, add 13—	1 3 1 5
Never Report Community service	ported to following Programs/Unsuccessful Discharge from: — I ce, Day Reports  Detention/Diversion  Solution  Fail to report any arrests within 3 days to probation officer Fail to maintain employment/report changes in employment Fail to report as instructed Fail to allow probation officer to visit home or place of employment	If YES, add 13—	1 3 1 5
Never Report Community service	ported to following Programs/Unsuccessful Discharge from: — I  ce, Day Report  Detention/Diversion  S) Violated:  Fail to report any arrests within 3 days to probation officer Fail to maintain employment/report changes in employment Fail to report as instructed	If YES, add 13—	1 3 1 5
Never Report Community service	prized to following Programs/Unsuccessful Discharge from: — I Detention/Diversion  S) Violated:  Fail to report any arrests within 3 days to probation officer Fail to maintain employment/report changes in employment Fail to report as instructed Fail to allow probation officer to visit home or place of employment Fail to follow instructions and be truthful and cooperative Use alcoholic beverages to excess Use, possess, distribute controlled substances or paraphernalia	If YES, add 13—	1 3 1 5
Never Report Community service	per: 1 - 3	If YES, add 13—	1 3 1 5
Never Report Community service	prized to following Programs/Unsuccessful Discharge from: — I Detention/Diversion  S) Violated:  Fail to report any arrests within 3 days to probation officer Fail to maintain employment/report changes in employment Fail to report as instructed Fail to allow probation officer to visit home or place of employment Fail to follow instructions and be truthful and cooperative Use alcoholic beverages to excess Use, possess, distribute controlled substances or paraphernalia	If YES, add 13—	1 3 1 5
Never Report Community service Condition(s	percention description  The properties of the following Programs/Unsuccessful Discharge from: — In the properties of the programs of the properties of the p	If YES, add 13— idential programs	1 3 1 5
Never Report Community service Condition(s	per: 1 - 3	If YES, add 13— idential programs	1 3 1 5
Never Report Community service Condition(s	per: 1 - 3	If YES, add 13—  idential programs  If YES, add 15—	1 3 1 5
Never Report Community service Condition(s	per: 1 - 3	If YES, add 13— idential programs	1 3 1 5
Never Report Community service Condition(s	percention described to following Programs/Unsuccessful Discharge from: — Ince, Day Report Detention/Diversion  Solution Solution  Fail to report any arrests within 3 days to probation officer Fail to maintain employment/report changes in employment Fail to allow probation officer to visit home or place of employment Fail to follow instructions and be truthful and cooperative Use alcoholic beverages to excess  Use, possess, distribute controlled substances or paraphernalia Use, own possess transport from the fail to follow special conditions  Fail to follow Special conditions  Seessed, Distributed Controlled Substances or Paraphernalia - Inception of the follow special conditions  Seessed, Distributed Controlled Substances or Paraphernalia - Inception of the follow special conditions	If YES, add 13—  idential programs  If YES, add 15—	1 3 1 5
Never Report Community service Condition(s  Used, Poss Absconded Time Absco	percention described to following Programs/Unsuccessful Discharge from: — Ince, Day Report Detention/Diversion  Solution Solution  Fail to report any arrests within 3 days to probation officer Fail to maintain employment/report changes in employment Fail to allow probation officer to visit home or place of employment Fail to follow instructions and be truthful and cooperative Use alcoholic beverages to excess  Use, possess, distribute controlled substances or paraphernalia Use, own possess transport from the fail to follow special conditions  Fail to follow Special conditions  Seessed, Distributed Controlled Substances or Paraphernalia - Inception of the follow special conditions  Seessed, Distributed Controlled Substances or Paraphernalia - Inception of the follow special conditions	If YES, add 13—  idential programs  If YES, add 15—  If YES, add 15—  If YES, add 16—	1 3 1 5

If total is 31 or more, go to Section C Worksheet.

## Special Condition Detention/Diversion (n=25)

- Failing to complete Detention/Diversion Center
  - 68% cited are recommended for probation
  - Nearly 3 out of 4
    - Given jail/prison time
    - Median sentence 9.5 months
- Will continue to monitor