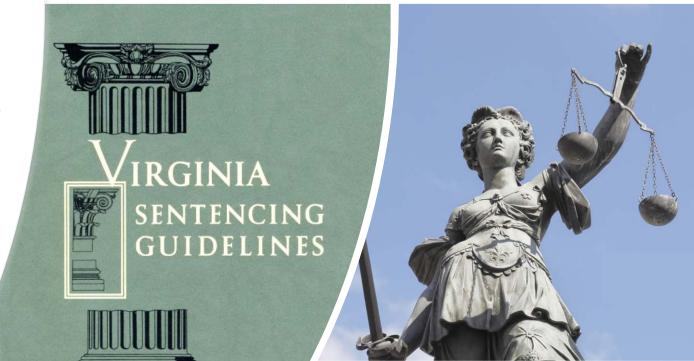


Virginia's Pretrial Data Project Preliminary Results

**September 13, 2022** 





### Virginia Pretrial Data Project Overview

In 2016, the General Assembly directed the Virginia State Crime Commission to study various aspects of Virginia's pre-trial system.

The original purpose of the study was to answer questions regarding the effectiveness of various pre-trial release mechanisms and conditions of pretrial release in ensuring public safety and appearance at court proceedings.



There was a significant lack of data readily available.



As a result, the Virginia Pre-Trial Data Project was established.



The Project was an unprecedented, collaborative effort between numerous state and local agencies representing all three branches of government.

### Virginia Pretrial Data Project Overview



Data for the Project was obtained from numerous agencies and the Sentencing Commission acted as the central repository for all of the data.



Compiling the data required numerous iterations of data cleaning, merging, and matching to ensure accuracy when linking information from each data system to each defendant in the Project cohort.

### Virginia Pretrial Data Project Requirements



The information provided by the Pre-Trial Data Project was well-received by the General Assembly and there was considerable interest in having the project continue.

The 2021 General Assembly passed legislation directing the Sentencing Commission to continue this work.

The Commission's first report is due **December 1, 2022**.

The **final data set** (with personal/case identifiers removed) must be made available on the Commission's website.

An electronic interactive data dashboard tool on the website must display aggregated data based on characteristics or indicators selected by the user.





## **NEW Virginia Pretrial Data Project Work of Commission in 2021-2022**



#### **NEW COHORT**

Commission staff selected individuals with pretrial contact events during CY2018.

This will provide a pre-COVID baseline.

For individuals with more than one contact event during the period, only the first event was selected.

#### **FOLLOW-UP PERIOD**

The same 15-month follow-up period will be used for the new study.

Follow-up period will run through March 2020.



## **NEW Virginia Pretrial Data Project Work of Commission in 2021-2022**





#### **E-Magistrate System**

- Defendants brought before magistrates



### Pretrial and Community Corrections (PTCC) Case Management System

- Defendants on pretrial services agency supervision
- Defendants on active local probation







#### **Court Case Management Systems**

- Case dispositions and FTA
- Defendants released on summons or charged by direct indictment



#### **Central Criminal Records Exchange**

- New in-state arrests
- FTA
- Criminal history







#### **Circuit Court Case Management System**

- Case dispositions and FTA
- Defendants released on summons or charged by direct indictment



### Corrections Information System (CORIS)

- Defendants on active state probation







#### **Circuit Court Case Management System**

- Case dispositions and FTA
- Defendants released on summons or charged by direct indictment



### Compensation Board- Local Inmate Data System (LIDS)

- Jail committals and releases
- Lengths of stay



## Pretrial Data Project -Progress

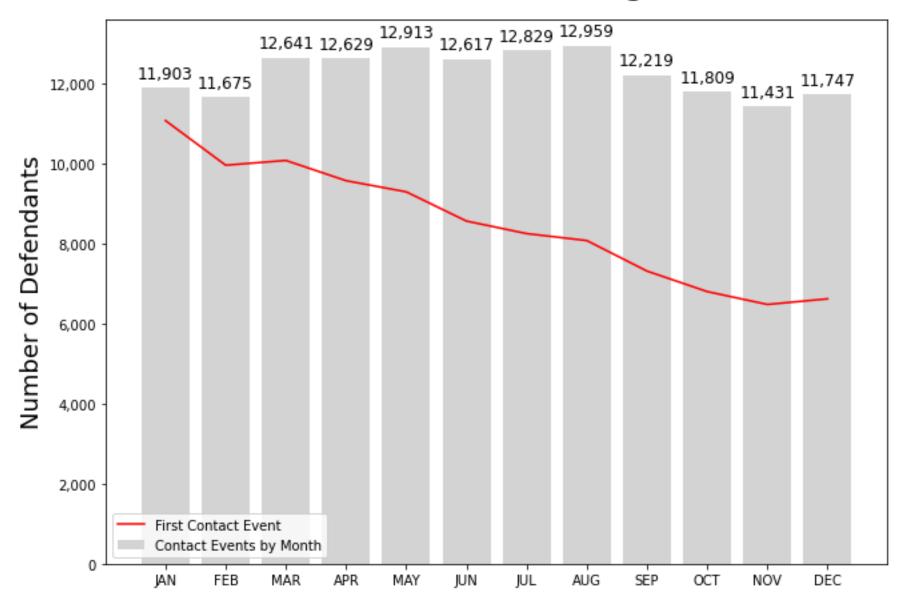
#### Data collection

- All are ready except one supervision variable from DOC (expected in a week)
- Data cleaning and compilation
  - 98% done
- Data analysis
  - 75% finished
- Report
  - Initiated
- Data dashboard
  - Prototype ready for use

## **Pretrial Data Distribution**

Total charges	684,820
Total contact events	527,161
First contact events	355,232
Magistrate events	142,922
Direct indictment events	1,023
Summons events	211,287

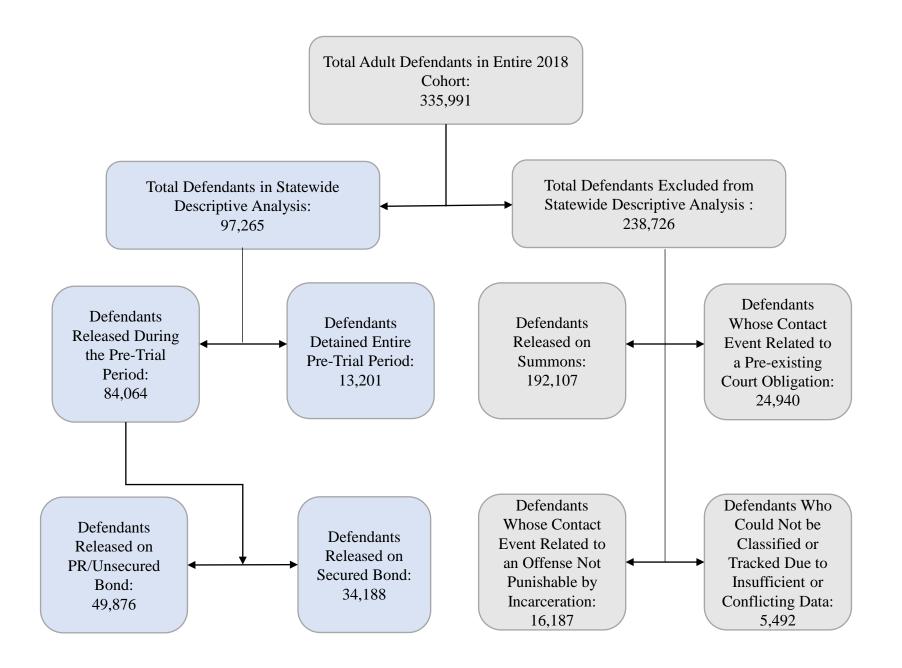
## Number of Defendants Each Month (All Minors, Summons, Pre-existing Cases Excluded)



### **Minors**

- There are about 19.2k minors in the 2018 cohort
- 99.2% of charges come from summons cases
- Top four or 98.6% of charges are related to driving

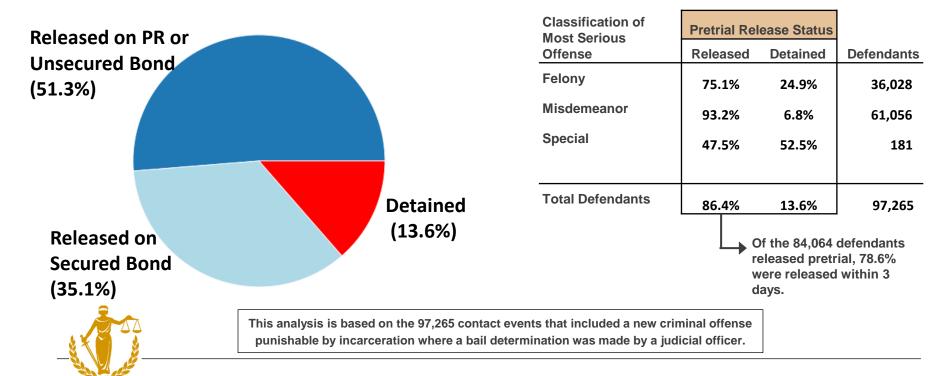
	Total	
Original VCC	charges	Percentage
REC6638M1	12,180	63.1%
REC6649M1	4,165	21.6%
REC6625M1	1,576	8.2%
LIC6809M1	1,128	5.8%



## 2018 Pretrial Data Project Pretrial Release Status and Offense Type

**Pre-Trial Release Status of Defendants in Cohort** 

SENTENCING COMMISSION



## Indigency Status

- The indigency status variable is a proxy measure, calculated based upon whether the attorney type at case closure in the court case management system (CMS) was noted as a public defender or court-appointed attorney.
- This measure does not capture any changes to the attorney type that occurred before case closure.

## Pre-Trial Release Status and Defendant Demographics

This analysis is based on the 97,265 contact events that included a new criminal offense punishable by incarceration where the bail determination was made by a judicial officer.

	Pretrial Release Status			
	Released	Detained	Total	Defendants
Gender				
Male	83.9%	16.1%	100%	69,912
Female	93.2%	6.8%	100%	26,969
Undetermined	78.1%	21.9%	100%	384
Race				
White	87.7%	12.3%	100%	55,335
Black	84.7%	15.3%	100%	37,699
Other/Unknown	85.60%	14.4%	100%	4,231
Indigency Status				
Indigent	80.9%	19.1%	100%	57,741
No Indigent	94.4%	5.6%	100%	36,618
Undetermined	96.0%	4.0%	100%	2,906
Total Defendants	86.4%	13.6%	100%	97,265

## Bond Type at Release and Defendant Demographics

Of the 97,265 contact
events that included a new
criminal offense
punishable by
incarceration where a bail
determination was made
by a judicial officer,

84,064 defendants were
released during the pretrial
period.

	Bond Type at			
	PR or Unsecured	Secured	Total	Defendante
	Bond	Bond	Total	Defendants
Gender				
Male	56.2%	43.8%	100%	58,641
Female	66.6%	33.4%	100%	25,123
Undetermined	64.0%	36.0%	100%	300
Race				
White	61.8%	38.2%	100%	48,519
Black	55.0%	45.0%	100%	31,922
Other/Unknown	63.8%	36.2%	100%	3,623
<b>Indigency Status</b>				
Indigent	54.5%	45.5%	100%	46,689
No Indigent	64.1%	35.9%	100%	34,585
Undetermined	79.9%	20.1%	100%	2,790
Total	59.3%	40.7%	100%	86,064

## Indigency Status and Case Type of Most Severe Charge

Case Type	Not indigent	Indigent	Unknown	Total	Defendants
Felony	29.8%	69.2%	1.0%	100%	36,028
Misdemeanor	42.3%	53.5%	4.2%	100%	61,056
Special	20.2%	63.8%	4.8%	100%	181
Total	37.6%	59.4%	3.0%	100%	97,265

## Indigency Status and Case Classification of Most Severe Charge

Class	Not indigent	Indigent	Unknown	Total	Defendants
F1	30.4%	69.6%	0	100%	23
F2	27.2%	72.5%	0.4%	100%	556
F3	27.0%	71.8%	1.2%	100%	1,715
F4	31.5%	67.9%	0.6%	100%	1,901
F5	41.9%	57.3%	0.8%	100%	6,583
F6	28.9%	70.0%	1.1%	100%	12,176
F9	24.8%	74.2%	1.1%	100%	13,074
M1	41.1%	54.5%	4.4%	100%	57,432
M2	65.3%	33.9%	0.7%	100%	271
M9	61.3%	38.5%	0.2%	100%	3,353
<b>S9</b>	21.0%	74.6%	4.4%	100%	181
Total	37.6%	59.4%	3.0%	100%	97,265

## Defendant with Indigency Status Top Ten Offense Type for Most Serious Charge Regardless of Final Disposition

Offense type	Count	Percentage
Assault	13,337	23.1%
Drug	9,202	15.9%
Larceny	8,840	15.3%
Traffic - Driving While Intoxicated	5,458	9.5%
Fraud	3,111	5.4%
Traffic - All Others	2,306	4.0%
Weapon/Firearm	2,169	3.8%
Burglary	1,456	2.5%
Obstruction Of Justice	1,147	2.0%
Trespass	1,097	1.9%

## Defendant without Indigency Status Top Ten Offense Type for Most Serious Charge Regardless of Final Disposition

Offense type	Count	Percentage
Traffic - Driving While Intoxicated	11,857	32.4%
Assault	5,891	16.1%
Drug	4,756	13.0%
Larceny	2,480	6.8%
Traffic - All Others	1,804	4.9%
Weapon/Firearm	1,486	4.1%
Traffic - Reckless Driving	1,224	3.3%
Fraud	1,081	3.0%
Obstruction Of Justice	677	1.8%
Trespass	617	1.7%

## Outcome Indicators

- 1) Fail to appear (FTA)
- 2) New Criminal Activity (NCA) new instate offense punishable by incarceration that excludes FTA or Probation related violation
- Note: both new arrest and offense date are between the first contact event date and final disposition date

## Public Safety Assessment (PSA) Risk Levels

- The risk tool includes nine major legal factors that are empirically proven to have significant predictive powers of pretrial outcomes.
- The calculation is based on the defendants' criminal history
- It does not require an interview with the defendant, in contrast to VPRAI

### **PSA FTA and NCA Risk Level**

#### PSA risk level of FTA (failure to appear)

 Risk factors: pending charge at the time of the offense, prior felony or misdemeanor convictions, prior failure to appear pretrial in past 2 years, and prior failure to appear pretrial older than 2 years.

### PSA risk level of NCA (new criminal activity)

Risk factors: age at current arrest, pending charge at the time of the offense, prior misdemeanor conviction, prior felony conviction, prior violent conviction, prior failure to appear pretrial in past 2 years, and prior sentence to incarceration.

## **PSA Risk Scale**

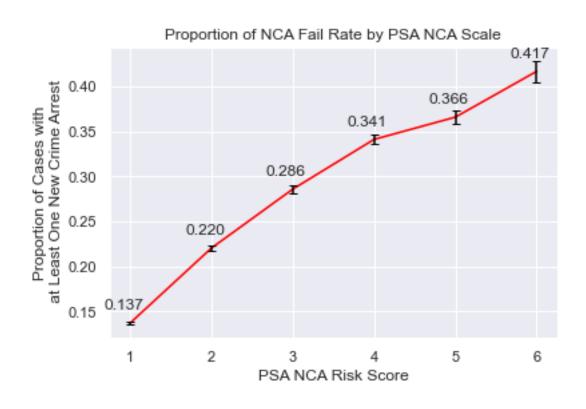
- For both FTA and NCA: 1, 2, 3, 4, 5, 6
  - 1 indicates lowest risk, while 6 the highest
- Fail rate
  - The ratio of failure for each PSA risk level

# PSA FTA Risk Scale and FTA Fail Rate



The ratio of people who have at least one FTA during the pretrial period is calculated for each PSA risk level

# PSA NCA Risk Scale and NCA Fail Rate



**Note:** New criminal activity (NCA) includes only those in-state offense punishable by incarceration during the pretrial period.



### **Questions**



